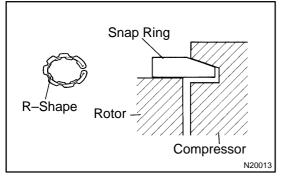


2003 TOYOTA TACOMA (RM1002U)

2532



NOTICE:

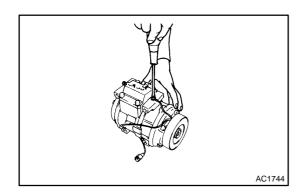
At the time of reassembly, please refer to the following item.

The snap ring should be installed so that beveled side faces up.

AC1743

(b) Using a plastic hammer, tap the rotor off the shaft. **NOTICE:**

Be careful not to damage the pulley when tapping on the rotor.

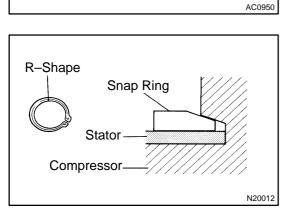


SST

3. REMOVE STATOR

(a) Disconnect the stator lead wire from the compressor housing.

(b) Using SST, remove the snap ring. SST 95994–10020

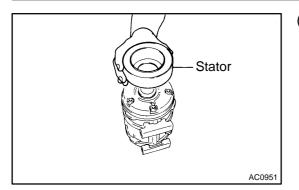


NOTICE:

At the time of reassembly, please refer to the following item.

The snap ring should be installed so that its beveled side faces up.

2003 TOYOTA TACOMA (RM1002U)



(c) Remove the stator.