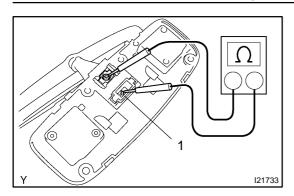
BE24E-01

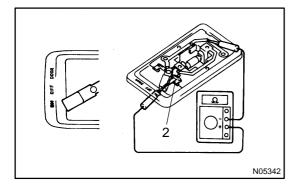


INSPECTION

1. INSPECT PERSONAL LIGHT SWITCH CONTINUITY

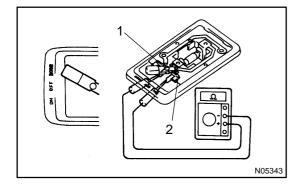
- (a) Disconnect the connector from personal light switch.
- (b) Turn the personal light switch ON, check that continuity exists between terminal 1 and body ground.

If operation is not as specified, replace the switch.



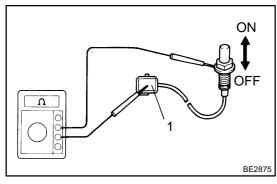
2. INSPECT ROOM LIGHT SWITCH CONTINUITY

- (a) Disconnect the connector from room light switch.
- (b) Turn the room light switch ON, check that continuity exists between terminal 2 and body ground.



(c) Turn the room light switch to DOOR, check that there is continuity between terminals 1 and 2.

If operation is not as specified, replace the switch.



3. INSPECT DOOR COURTESY SWITCH CONTINUITY

- (a) Check that continuity exists between terminal and the switch body in the ON position (switch pin released : opened door).
- (b) Check that no continuity exists between terminal and the switch body in the OFF position (switch pin pushed in : closed door).

If operation is not as specified, replace the switch.

2003 TOYOTA TACOMA (RM1002U)

Author: Date: 2291