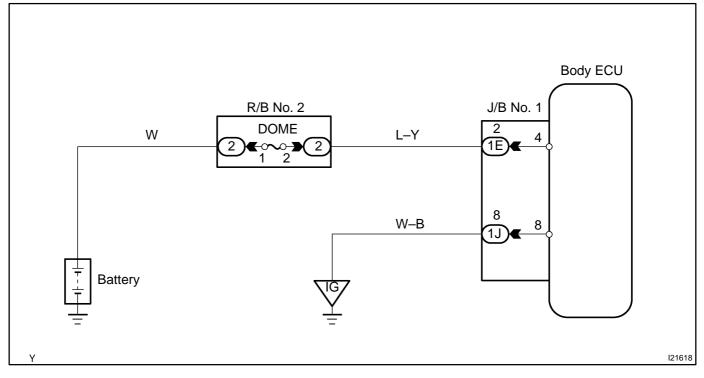
CIRCUIT INSPECTION

Power Source Circuit

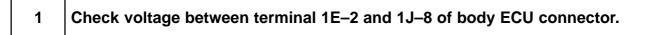
CIRCUIT DESCRIPTION

This circuit provides power to operate the body ECU.

WIRING DIAGRAM



INSPECTION PROCEDURE



PREPARATION:

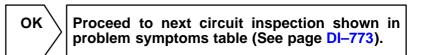
- (a) Turn the ignition switch OFF.
- (b) Disconnect the body ECU connector.

CHECK:

Measure the voltage between terminal 1E-2 and 1J-8.

<u>OK:</u>

Voltage: 9 – 14 V



NG

