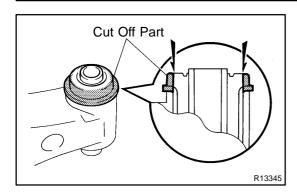
SA0AH-02



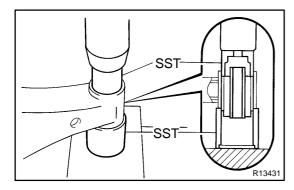
# REPLACEMENT

## 1. REMOVE BUSHING

(a) Cut off the shaded portion shown in the illustration to expose the edge of the tube.

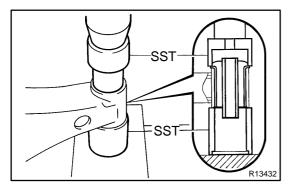
#### **NOTICE:**

Be careful not to damage the edge of the arm tube.



(b) Face the cut side downward and using SST and a press, remove the bushing.

SST 09710-30021 (09710-03071, 09710-03141)



### 2. INSTALL NEW BUSHING

Using SST and a press, install a new bushing.

SST 09710-30021 (09710-03101, 09710-03141)

#### **NOTICE:**

Press in the bushing from the rear side.

2003 TOYOTA TACOMA (RM1002U)

Author: Date: 1945