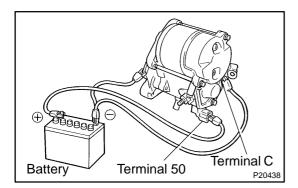
ST01P-02

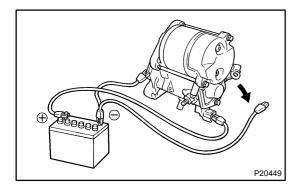


# TEST

### NOTICE:

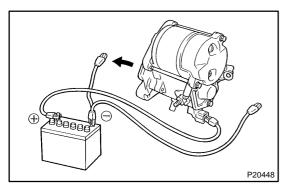
These tests must be done within 3 to 5 seconds to avoid burning out the coil.

- 1. DO PULL-IN TEST
- (a) Disconnect the field coil lead wire from terminal C.
- (b) Connect the battery to the magnetic switch as shown. Check that the clutch pinion gear moves outward.



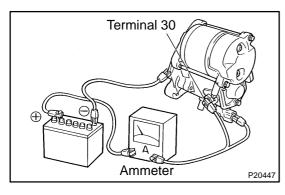
### 2. DO HOLD-IN TEST

With battery connected as above with the clutch pinion gear out, disconnect the negative (–) lead from terminal C. Check that the pinion gear remains out.



### 3. INSPECT CLUTCH PINION GEAR RETURN

Disconnect the negative (–) lead from the switch body. Check that the clutch pinion gear returns inward.



# 4. DO NO-LOAD PERFORMANCE TEST

- (a) Connect the battery and ammeter to the starter as shown.
- (b) Check that the starter rotates smoothly and steadily with the pinion gear moving out. Check that the ammeter reads the specified current.

## **Specified current:**

1.4 kW	90 A or less at 11.5 V
1.8 kW	100 A or less at 11.5 V

2003 TOYOTA TACOMA (RM1002U)

Author: Date: 1558