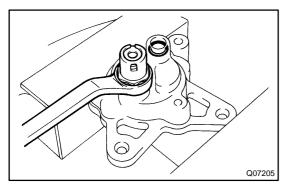


# INSPECTION

### 1. CHECK OIL PUMP OPERATION

Install the oil pump drive gear to the drive rotor, check that the drive rotor turns smoothly.



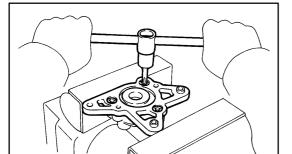
#### 2. INSPECT ROTORS CLEARANCE

- (a) Remove the relief valve and O-ring.
  - (1) Mount the oil pump plate in a vise.
  - (2) Remove the relief valve and O-ring from the oil pump body.

Torque: 29.4 N·m (300 kgf·cm, 21 ft·lbf)

#### HINT:

At the time of installation, coat a new O-ring with gear oil and install it to the oil pump body.



- (b) Remove the oil pump plate.
  - (1) Using a torx socket wrench, unscrew the 3 torx screws. (Torx socket wrench T30 09042–00010)

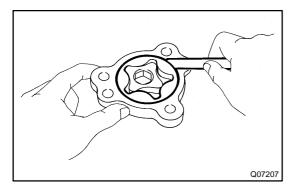
Torque: 7.4 N-m (75 kgf-cm, 65 in.-lbf)

- (2) Remove the oil pump plate.
- (c) Remove the drive rotor and driven rotor.

#### HINT:

Q07206

At the time of installation, apply gear oil to the both rotors.



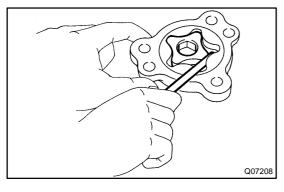
- (d) Inspect the driven rotor body clearance.
  - (1) Push the driven rotor to one side of the body.
  - (2) Using a feeler gauge, measure the clearance.

Standard clearance:

0.09 - 0.16 mm (0.0035 - 0.0063 in.)

Maximum clearance: 0.16 mm (0.0063 in.)

If the clearance exceeds the maximum, replace the drive rotor, driven rotor or pump body.



(e) Inspect the both rotor tips clearance.

Using a feeler gauge, measure the clearance between both rotor tips.

Standard clearance:

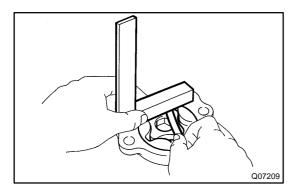
0.05 - 0.15 mm (0.0020 - 0.0059 in.)

Maximum clearance: 0.15 mm (0.0059 in.)

If the clearance exceeds the maximum, replace the drive rotor, driven rotor or pump body.

2003 TOYOTA TACOMA (RM1002U)

Author: Date: 1803



(f) Inspect the both rotors side clearance.

Using a steel straight edge and feeler gauge, measure the clearance between the rotors and straight edge.

Standard clearance:

0.03 - 0.10 mm (0.0012 - 0.0039 in.)

Maximum clearance: 0.10 mm (0.0039 in.)

If the clearance exceeds the maximum, replace the drive rotor, driven rotor or pump body.

# 3. ASSEMBLE REMOVAL PARTS

HINT:

Assemble is in the reverse order of disassembly.

2003 TOYOTA TACOMA (RM1002U)

Author: Date: 1804